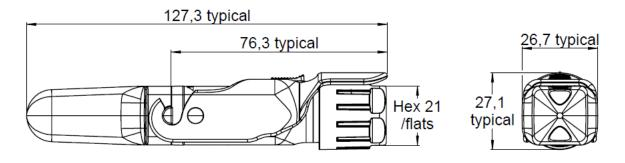
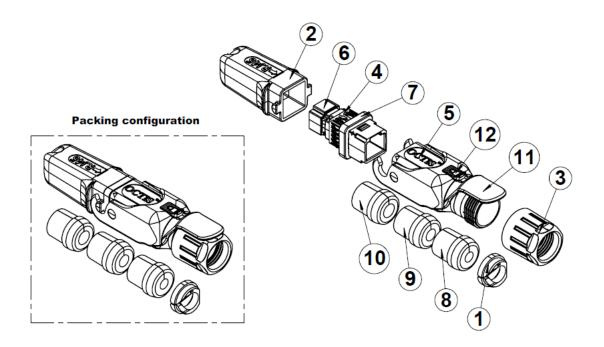




OCTIS PLUG KIT RJ45 COD L WITH RUBBER GLAND SET

PAGE 1/3 ISSUE 27-09-23A SERIES OCTIS PART NUMBER OCTI217510





All dimensions are in mm. Tolerances according ISO 2768 m-H

DESCRIPTION

REP	COMPONENT	MATERIALS	PLATING
1	Tightening Cone	PA	-
2	Plug Cap	PBT	-
3	Gland Nut	PBT	BLACK COLOR
4	Grounding Ring	STAINLESS STEEL	-
5	Housing	PBT	-
6	Holder	ZAMAK	PASSIVATED
7	Interface sealing gasket	SILICONE	-
8	Split rubber gland Ø6	SILICONE	-
9	Split rubber gland Ø7	SILICONE	-
10	Split rubber gland Ø8	SILICONE	-
11	Lever	IXEF	-
12	Locking button	PBT	-





OCTIS PLUG KIT RJ45 COD L WITH RUBBER GLAND SET

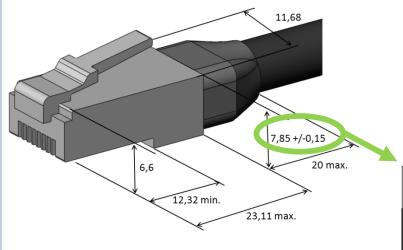
PAGE 2 / 3	ISSUE 27-09-23A	SERIES OCTIS	PART NUMBER OCTI217510
--------------------------	------------------------	--------------	------------------------

GENERAL CHARACTERISTICS

Mechanical Mating endurance (cycles) Axial Tensile load (N typical) Vibration Rear nut recom. coupling torque (N.cm) Weight (g)	- IEC 61300-2-4 GR 3108 -	100 100 * Compliant 250 min. / 300 max. 70.917
Environmental Protection class Operating temperature (°C) Storage temperature (°C) Humidity (damp heat) Salt Mist RoHS Flammability UVB Resist	IEC 60529 IEC 60068-2-78 IEC 61300-2-26 / ISO21207 method B - UL 94 ASTM G154 cycle 2	IP67 ** -40 / +85 -65 / +85 95%RH for 21 days 720h ** Compliant V0 1000h
Others: Equipment interface Cable assembly Packaging	- IEC 60603-7	For use with OCTIS [™] panel interface or receptacle *** For use with Cable assemblies equipped with connectors complying to the RJ45 standard Unitary in plastic bag with assembly note.

^{*} Depending on cable characteristics

RJ45 CONNECTOR COMPATIBILITY (IEC 60603-7)



	IEC 60603-7	OCTIS Holder
Holder tab up	7,85 +/- 0.15	9.10 max
Holder tab down	7,85 +/- 0.15	9.10 max

For more information about compatible RJ45, please contact us

^{**} Mated condition

*** If the interface is to be die casted into the equipment panel, please contact Radiall for license conditions and interface definition




Technical Data Sheet

OCTIS PLUG KIT RJ45 COD L WITH RUBBER GLAND SET

PAGE 3/3	ISSUE 27-09-23A	SERIES OCTIS	PART NUMBER OCTI217510
-----------------	------------------------	--------------	------------------------

RUBBER GLAND SELECTION CHART

ФD*	Recommended gland size
From 4.8 min to 5.8 Max	"6"
From 5.8 min to 6.8 Max	"7"
From 6.8 min to 7.8 Max	"8"
From 7.8 min to 8.8 Max	"9"
From 8.8 min to 9.8 Max	"10"
From 10.3 min to 11.3 Max	"11.5"



^{*}Cable diameter under the gland. If the cable has a sleeve, the diameter over the sleeve should be considered
The tolerances of ФD should be taken into account to make sure it is always within the specified range