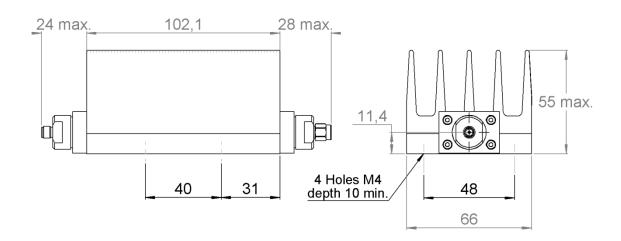
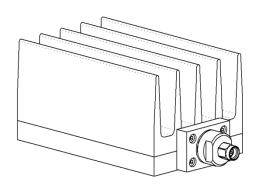




SMA ATTENUATOR 6 DB 2 GHZ 80/100W

PAGE 1/2 ISSUE SERIES PART NUMBER R417806128
ATTENUATOR





All dimensions are in mm. Tolerances according ISO 2768 c-K



COMPONENTS	MATERIALS	PLATING (μm)
Body	STAINLESS STEEL	PASSIVATED.
Male center contact	BERYLLIUM COPPER	GOLD 0.5 OVER NICKEL PHOSPHORUS 2
Female center contact	BERYLLIUM COPPER	GOLD 0.5 OVER NICKEL PHOSPHORUS 2
Outer contact		
Insulator	PTFE	
Gasket	SILICONE RUBBER	
Substrate	ALUMINA	
Resistor	THICK FILM	
Others parts	ALUMINIUM	BLACK PAINTING



Technical Data Sheet

SMA ATTENUATOR 6 DB 2 GHZ 80/100W

PAGE 2/2	ISSUE 26-10-23B	SERIES ATTENUATOR	PART NUMBER R417806128
-----------------	---------------------------	----------------------	-------------------------------

ELECTRICAL CHARACTERISTICS

Frequency (GHz)	DC - 1	1 - 2
V.S.W.R (≤)	1.10	1.25
Deviation(±dB)	1.0	1.0

Operating Frequency Range	DC - 2	GHz
Impedance	50	Ω
Nominal Attenuation	6	dB
Peak power at 25°C (1µs, 1%)	5000	W
Average power at 25°C	80	W (Free Air Cooled)
	100	W (Conduction Cooled)
For conduction cooling, a plate 1000 cm2 x 3 mm/156 sq.in*1/8) min, is required		

r conduction cooling, a plate 1000 cm2 x 3 mm(156 sq.m1/6) min. is required

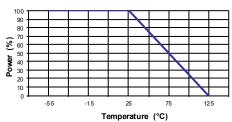
MECHANICAL CHARACTERISTICS

Connectors	SMA	Male Female	MIL-C 39012
Weight (±15%)	602,3300	q	

ENVIRONMENTAL CHARACTERISTICS

Operating temperature range	-55 /+125	°C	
Storage temperature range	-55 /+125	°C	

Power derating Versus temperature



SPECIFICATION

OTHER CHARACTERISTICS